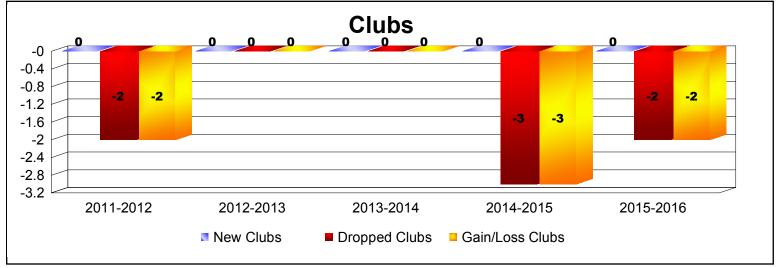
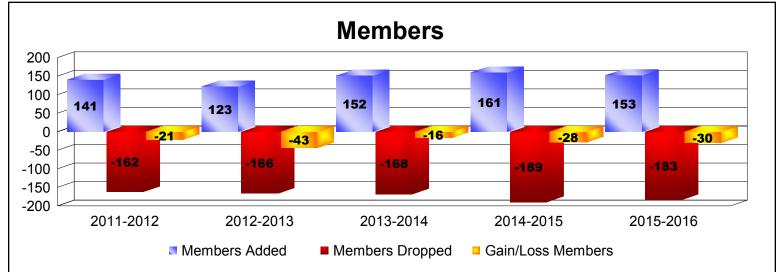
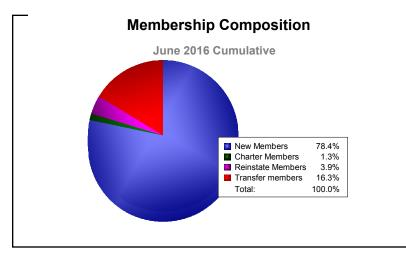
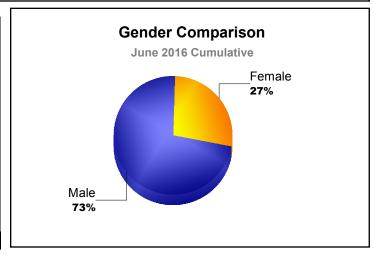
District 105SE As of June 2016 Cumulative

Year	New Clubs	Dropped Clubs	Gain/ Loss Clubs	New Members	Charter Members	Reinstate Members	Transfer Members	Total Member Added	Total Members Dropped	Gain/ Loss Members
2011-2012	0	-2	-2	129	0	2	10	141	-162	-21
2012-2013	0	0	0	109	1	1	12	123	-166	-43
2013-2014	0	0	0	124	1	9	18	152	-168	-16
2014-2015	0	-3	-3	138	4	4	15	161	-189	-28
2015-2016	0	-2	-2	120	2	6	25	153	-183	-30
Average	0	-1	-1	124	2	4	16	146	-174	-28









MBR0065 Page 1 of 1 9/15/2016 10:42:25AM